iT500 System QUICK GUIDE

Should you need to locate the STA number for your iT500, it can be found within the battery compartment of the thermostat.



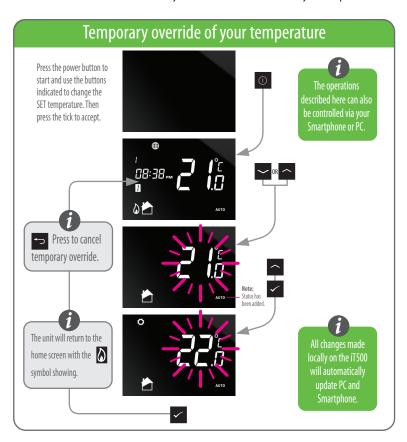


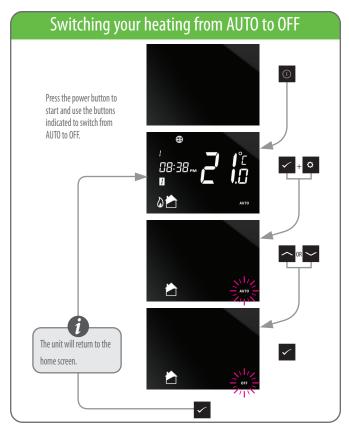


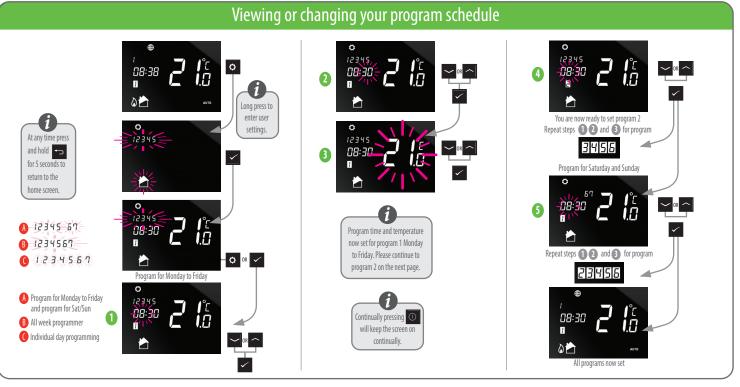
Why not make a note of your STA number here for future reference.

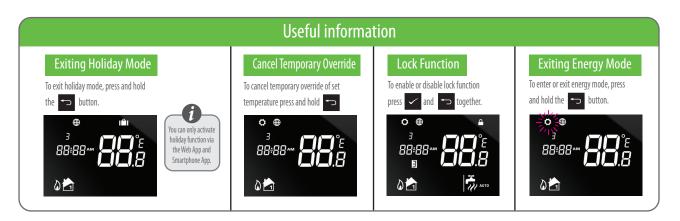


Remove the batteries from your iT500 thermostat to reveal your unique STA number.










iT500 - Receiver pairing & light codes

Pairing the receiver with the iT500 thermostat

It is unlikely, but if you are experiencing problems, you may need to re-pair your boiler receiver with the iT500. In this event, please follow steps 1-3 below:



The lights on the front of the receiver will change from time to time.



A flashing blue light indicates a call from the iT500 thermostat to the receiver for heat/hot water.



A constant orange light indicates that the receiver has lost RF signal and entered FAILSAFE MODE. In this event, your system will be switched on for 4 minutes, then off for 11 minutes. If you want to disable FAILSAFE MODE when RF link has been lost then move the slide switch on the receiver to either the manual or off position.

If you are having problems or wanting more information on your iT500 system, please visit our website or call our technical helpline.

www.salus-tech.com Helpline 01226 323961