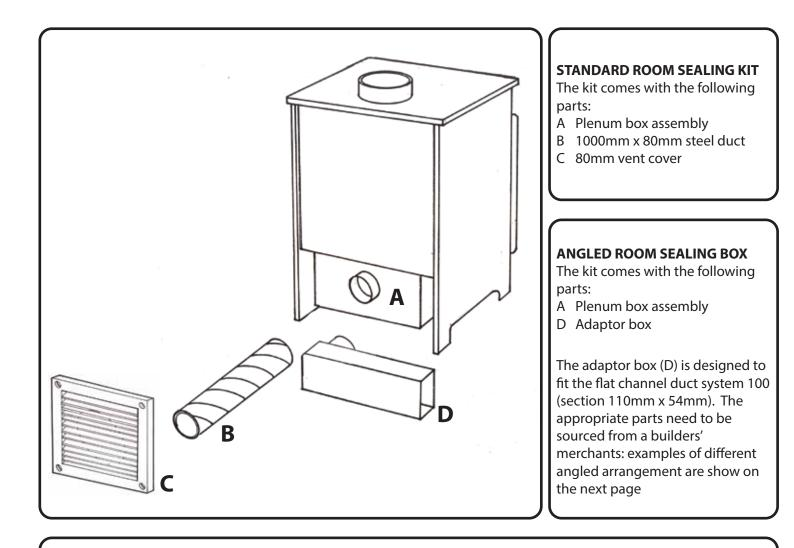
WOOD BURNING STOVES: ROOM SEALING OPTIONS



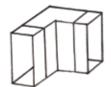


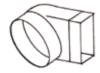
ADDITIONAL ITEMS

Some of these items may be required and will need to be purchased from a builders' merchant







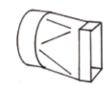


100mm VENT COVER

CONNECTOR CHANNEL

VERTICAL 90 DEGREE BEND

ELBOW BEND WITH 100mm SPIGOT



100mm ROUND TO RECTANGLE ADAPTOR





1000mm ROUND DUCT

1000mm FLAT CHANNEL

ROOM SEALING EXAMPLES

The angled room duct exits at 90 degrees to the rear of the fire. This can then be connected to standard flat channel ducts (110mm x 54mm section/available from builders' merchants) to create a path to an outside wall. A maximum of three 90 degree angles may be used.



